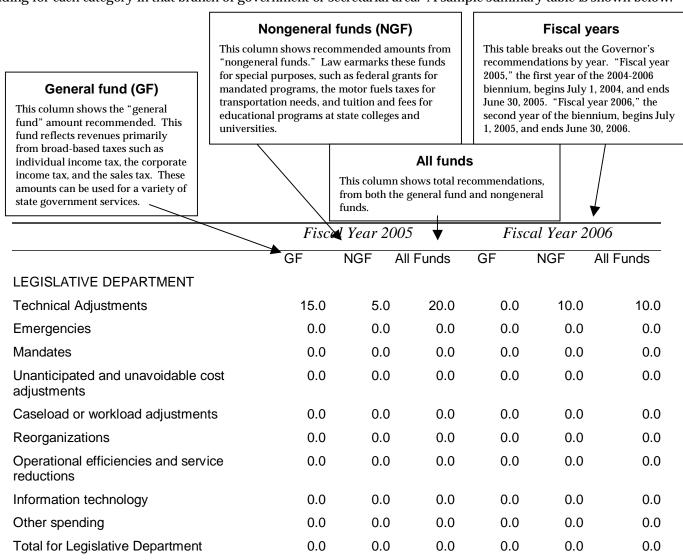
How to Read the Tables 2004-2006 Budget: Summary Tables (Operating)

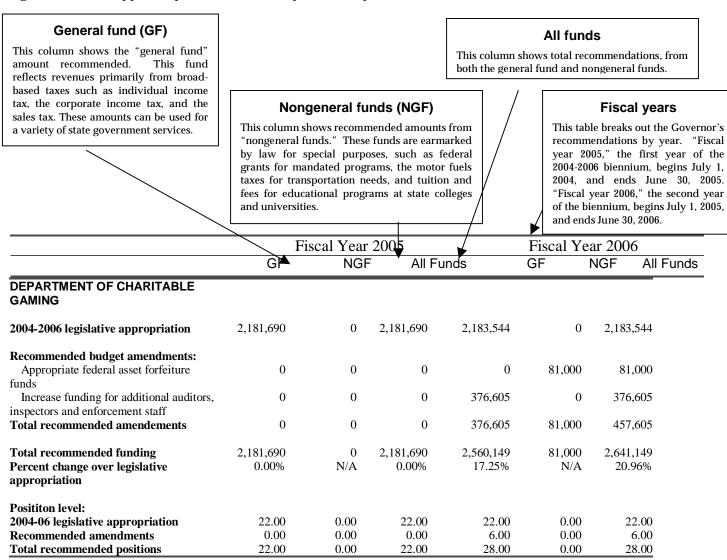
The summary tables appear near the beginning of each section of Part B, which describes the Governor's amendments for the 2004-2006 biennium operating budget. The tables provide an at-a-glance summary of the total recommended funding for each category in that branch of government or secretarial area. A sample summary table is shown below.



- ▶ All figures represent dollars rounded to millions (e.g., \$146,237,002 is shown as \$146.2).
- Due to rounding, figures may not add exactly.
- ► Figures in parentheses are negative amounts (reductions).
- ► "< 0.1" indicates an amount less than \$100,000.
- Agencies appear in the same order as in the Budget Bill.

How to Read the Tables 2004-2006 Budget: Detail Tables (Operating)

The detail tables appear at the end of each section of Part B, which describes the Governor's amendments to the 2004-2006 biennium operating budget. The tables provide details on the Governor's proposed budget actions for the operating budget of each agency within that branch of government or secretarial area. Agencies are displayed in the same order as in the Budget Bill. Figures are whole dollar amounts, except where indicated as percent or position level. Negative numbers appear in parentheses. A sample summary table is shown below.

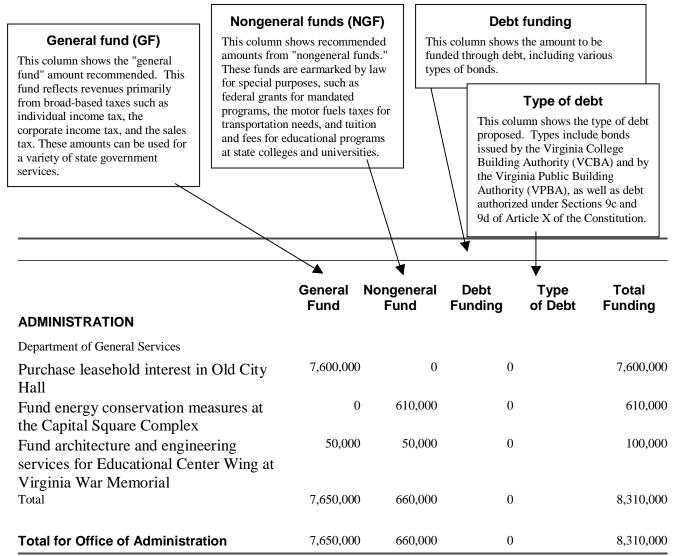


- Agency Name. Section B is organized by Secretarial area. Each section then lists each agency in the Secretarial area.
- **2004-2006 legislative appropriation.** The amount appropriated for the agency for the 2004-2006 biennium.
- Recommended budget amendments. Governor's specific recommendations for the agency. Each specific budget amendment is shown as a separate line item. Policy proposals with no budget impact do not appear on these tables. Proposals that affect only positions (not funding) also do not appear as a separate line, but are reflected under "Position level" in "Recommended position level changes" and "Total recommended positions"."

- ➤ **Total recommended amendments**. Total of all budget amendments proposed by the Governor for the 2004-2006 biennium, i.e., the net total of all the individual budget actions under the "Recommended budget amendments."
- ➤ **Total recommended funding.** Total funding proposed for the 2004-2006 biennium, i.e., the net total of "2004-2006 legislative appropriation" and "Total recommended budget amendments."
- ➤ **Percent change over legislative appropriation.** Percentage difference between "2004-2006 legislative appropriation," and "Total recommended funding."
- ▶ **Position level. 2004-2006 legislative appropriation.** Position level for the agency in the 2004 Appropriation Act. Positions are expressed as full-time equivalents.
- ▶ **Recommended amendments.** Net total of all positions in the "2004-2006 legislative appropriation" plus or minus specific budget actions involving positions for the agency.
- ▶ **Total recommended positions.** Total position level for the agency recommended for the 2004-2006 biennium.

How to Read the Tables 2004-2006 Budget: Detail Table (Capital)

This detail table provides information on all the Governor's proposed amendments for the 2004-2006 capital budget Agencies are displayed by secretarial area, in the same order as in the Budget Bill. The tables show only those secretarial areas and agencies for which the Governor includes a capital recommendation in his proposed amendments to the 2004-2006 biennium budget. Figures are whole dollar amounts. Negative numbers appear in parentheses.



- **Secretarial area.** Each secretarial area is identified separately.
- ▶ **Agency name.** Section B is organized by Secretarial area. Each section then lists each agency in the Secretarial area.
- ➤ **Project description**. Title describing capital project recommended for the agency in the amended budget for the 2004-2006 biennium.
- ➤ **Total for agency**. The total recommended for the agency for capital projects in the amended budget for the 2004-2006 biennium (i.e., the total of all individual capital projects).
- **Total for secretarial area**. The total recommended for capital projects for the secretarial area.